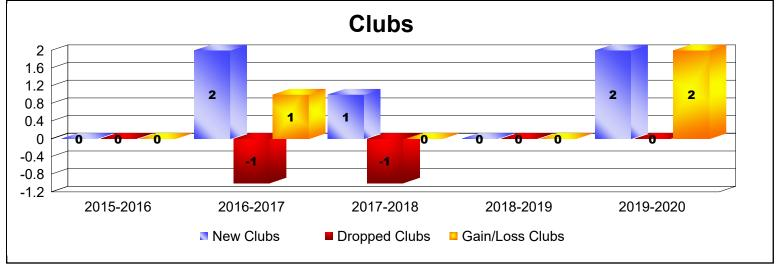
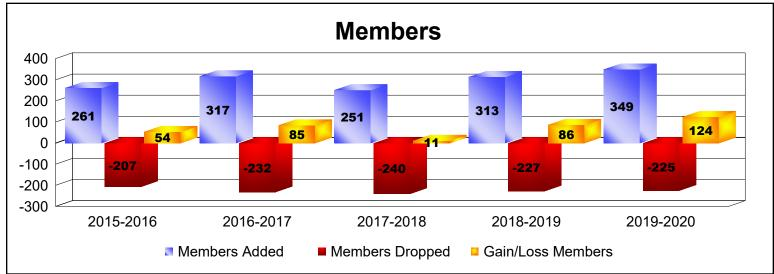
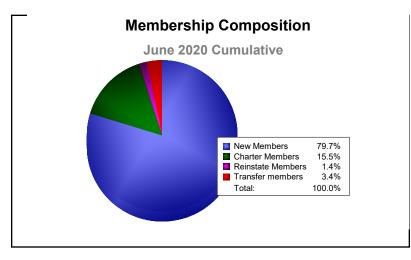
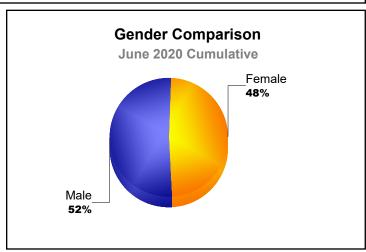
District LD 4 As of June 2020 Cumulative

Year	New Clubs	Dropped Clubs	Gain/ Loss Clubs	New Members	Charter Members	Reinstate Members	Transfer Members	Total Member Added	Total Members Dropped	Gain/ Loss Members
2015-2016	0	0	0	242	4	6	9	261	-207	54
2016-2017	2	-1	1	252	51	5	9	317	-232	85
2017-2018	1	-1	0	195	34	15	7	251	-240	11
2018-2019	0	0	0	308	1	3	1	313	-227	86
2019-2020	2	0	2	278	54	5	12	349	-225	124
Average	1	0	1	255	29	7	8	298	-226	72









MBR0065 Page 1 of 1 7/7/2020 3:39:01AM